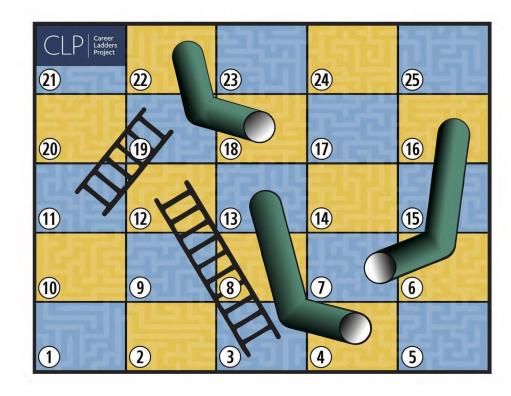
The Dual Enrollment Game

Come on in and join a game - we have instruction sheets and pieces.

Download the game here.

Career

Ladders Project



Dual Enrollment as a Strategy for Equity

Career Ladders Project

1/26/20 Sacramento Community College League of California - Legislative Conference

> Les ley Bonds Director of Student Success, Bakers field College Dr. Naomi Castro Senior Director, Career Ladders Project Basti de la Luz Lopez Dual Enrollment Coordinator, Santa Ana College



Career Ladders Project

Career Ladders Project

promotes equity -minded community college redesign.

We collaborate with colleges and their partners to build capacity for redesign. We research, demonstrate, and elevate promising practices. And, based on our work, we offer policy recommendations to help advance student-centered reform.

student voices



Career Ladders Project

state of dual enrollment

- More of it
 - Fall 2015 ~3% Fall 2019 ~7.5%
- Aligned with Guided Pathways
- Aspiration to reach students furthest from opportunity
- Legal updates

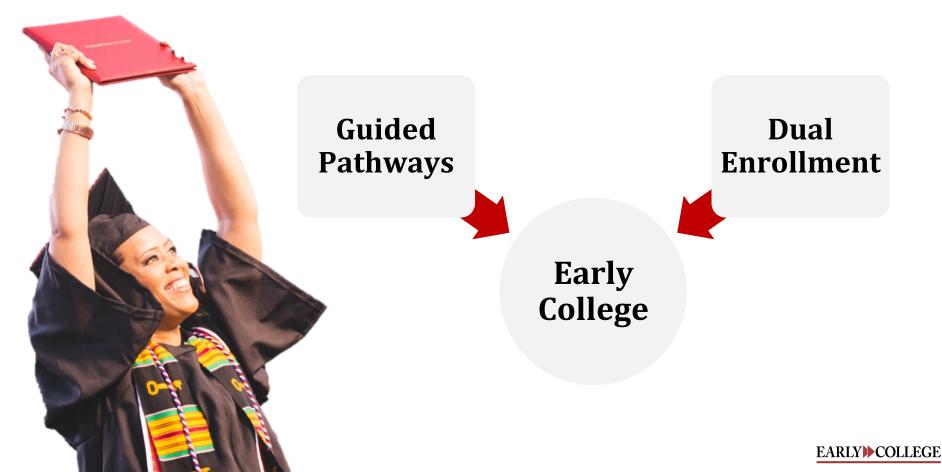
CLP Career Ladders Project

positioning the institution

- Student-Centered Funding Formula
 - Enrollment, FTES, Special Admits
 - First-Year success in key momentum points
 - Timely Completion
- CCCCO Vision for Success
 - Reduce Unit Accumulation
 - Improve First-Year success in key momentum points
 - Timely Completion
 - Transfer

CLP Career Ladders Project

Early College Pathways to Completion



EARLY COLLEGE

Extending Guided Pathways through Dual & Concurrent Enrollment at Bakersfield College

Community College League of California | January 26, 2020 Lesley Bonds, Director of Student Success & Equity | @Lesley_Bonds

BAKERSFIELD COLLEGE SNAPSHOT

5,000 square mile service area

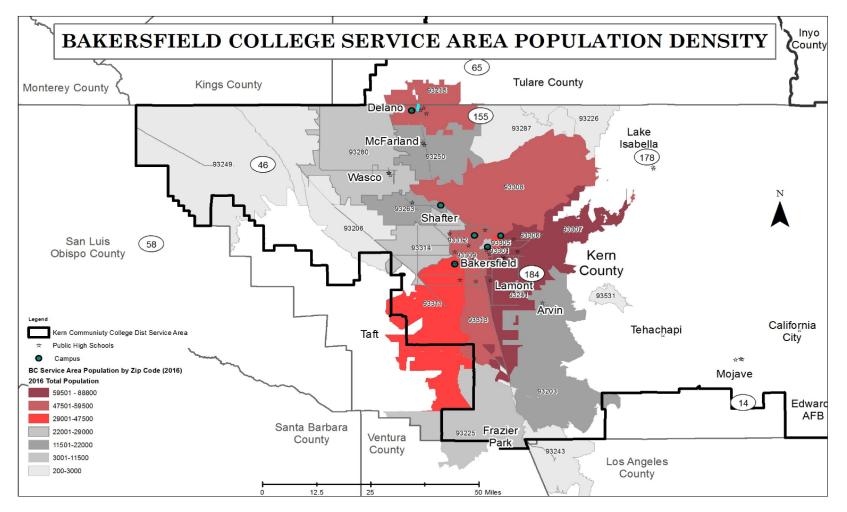
36,992 students

80% First Generation

67% Latinx

7,697 dual enrollment students

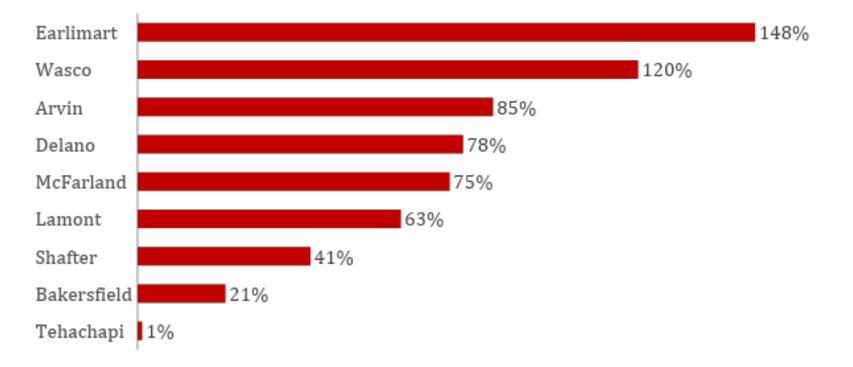




Source: ESRI/Cambridge West.

EARLY COLLEGE

Percent Growth by City (2017 vs. 2013)

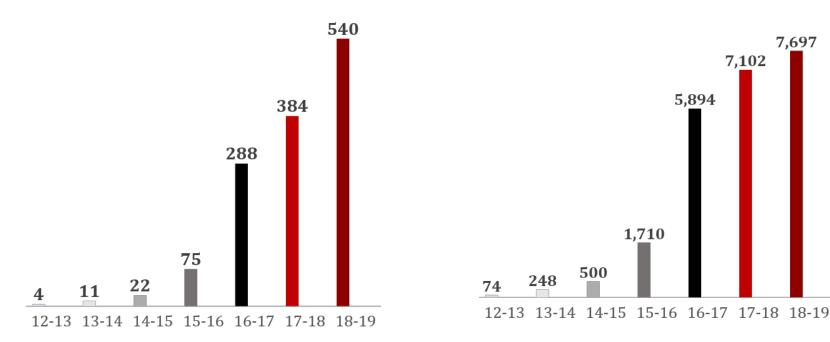


Source: OIE internal data. EARLY COLLEGE

TIMELINE TO SCALE

Dual Enrollment Sections

Dual Enrollment Students



EARLY COLLEGE

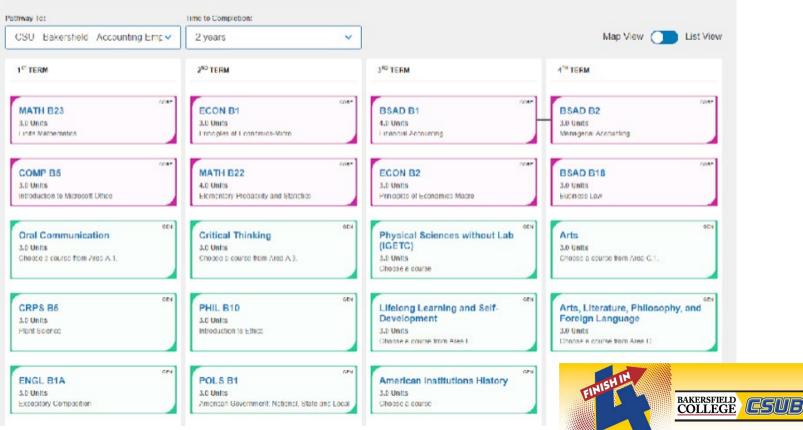
EQUITY-MINDED STRATEGIES

- Intentional growth in **rural communities**
- Moving **from an opt-in to an opt-out** philosophy
- Stackability toward baccalaureate pathways via Finish-in-4
- Leverage **Program Pathways Mapper** for clarity



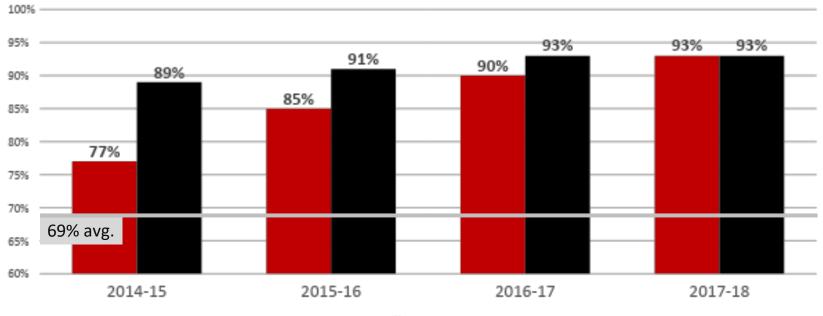
Program Map

Business Administration Associate in Science for Transfer



EARLY COLLEGE

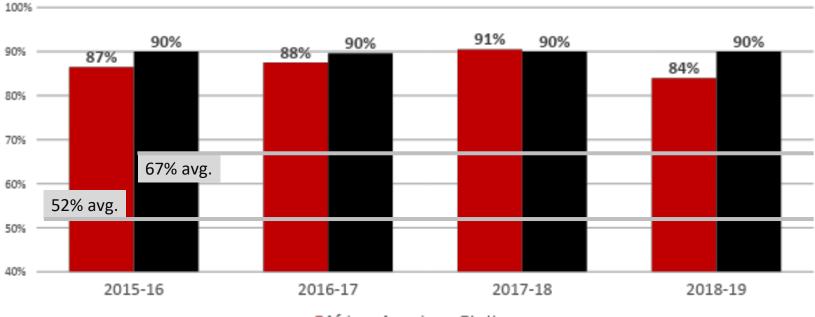
OUTCOMES: DualE Student Success



HS - Fall HS - Spring



OUTCOMES: DualE Equity Outcomes



African American Latinx



OUTCOMES: Success in First Year

- Higher Credit Completion: 12.8 vs. 10.2 units
- Higher Transfer-Level Math Completion: 16% vs. 7%
- Higher Transfer-Level English Completion among Latinx students: 4.7 points higher
- Higher College GPA: 0.15 points



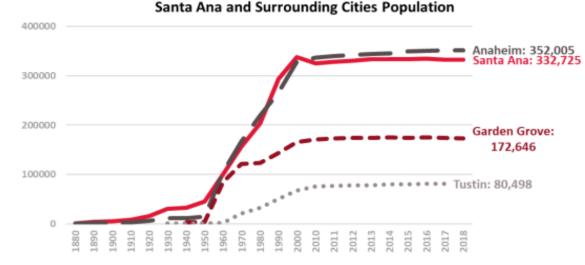
Questions? www.bakersfieldcollege.edu/earlycollege

college snapshot

Santa Ana City Population & Educational Attainment



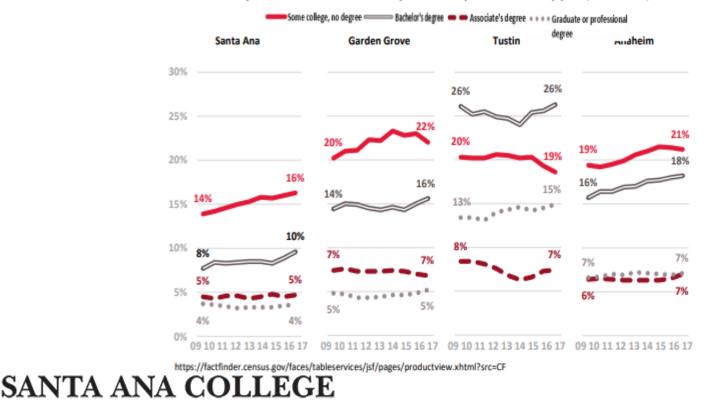
2019 Fact Book



http://worldpopulationreview.com/us-cities/santa-ana-population/ http://worldpopulationreview.com/us-cities/anaheim-population/ http://worldpopulationreview.com/us-cities/garden-grove-population/ http://worldpopulationreview.com/us-cities/tustin-ca-population/

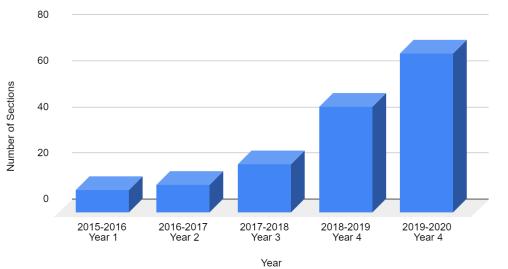
college snapshot

City Educational Attainment: Population 25 years and over by year (2009-2017)

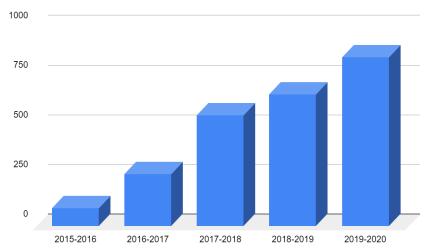


Timeline

Dual Enrollment Section Offerings



Student Enrollment





outcomes and success

CHARACTERISTIC	NUMBER	Percent
What are your plans after you graduate from high school? (n=614)		
Continue education at a four-year college	477	78%
Continue education at the community college where I am currently taking classes	72	12%
Continue education at another two-year community or technical college	51	8%
Seek full-time employment	5	1%
Serve in the military or other national service	5	1%
Attend a vocational or apprenticeship program to obtain employment	0	0%
Other	4	1%



outcomes and success

Program Total Academy Participation-Exclusively Credit Total Attempted Final Completed Semester Final Completed Visits Grade Semester Completed Program Final Completed Weighted Differ Completed Final Weighted Differ Final Completed Weighted Differ Final Completed Weighted Differ Completed Final Weighted Differ Final Completed Weighted Differ Final Completed Sign Participant <	-		Spring 2019			Summ	Summer 2019		
Total Attempted Senester Completed Senester Completed Senester Final Completed Senester Total Senester Completed Senester Final CP Total CP Total							Completed		
Attack Total Semester Semester Units Support Suppor					Total		Transfer	Completed	
Attempted Sensitie Completed Sensitie Completed Units Call Stand Units Crade C or Units Conduct C or Units C or Units </td <td></td> <td></td> <td></td> <td></td> <td>Completed</td> <td>Final</td> <td>Level</td> <td>Transfer</td> <td></td>					Completed	Final	Level	Transfer	
Semster Genester Operation Weighted for Units Weighted for Units Weighted for Units Weighted for SU19			Total	Total	Semester	Semester	English	Level Math	
Program Units <			Attempted	Completed	Units Grade	GPA	Grade C or	Grade C or	
Academy Participant 7.8 6.3 5.3 2.4 40% 29% 17221 ASG Book Loan Participant 11.3 10.7 10.2 3.3 63% 62% 94 ASG Participant 11.2 10.3 0.7 2.6 63% 91% 33 Athete 11.2 9.1 7.0 2.4 45% 28% 331 BOG Waiver Recipient 8.8 7.0 5.8 2.3 46% 32% 1074 Bus Pass Recipient 9.1 7.4 6.0 2.4 45% 33% 139 CalWorks Participant 9.2 7.8 6.6 2.5 68% 33% 139 DACA at any time 7.7 6.0 5.2 2.4 58% 39% 352 Dream Act (ABS40 BOG Waiver) Recipient 9.2 7.4 6.0 2.3 55% 1323 Digital Dons Participant 11.2 10.3 8.6 2.5 73% 55% 1323			Semester	Semester	C/P or	Weighted for	Higher by	Higher by	Enrollments:
ASG Book Loan Participant 11.3 10.7 10.2 3.3 63% 62% 94 ASG Participant 11.2 10.9 9.7 2.8 85% 91% 33 Athete 11.2 9.1 7.0 2.4 45% 28% 381 BoG Waiver Recipient 8.8 7.0 5.8 2.3 46% 32% 10744 Bus Pass Recipient 9.1 7.4 6.0 2.4 45% 28% 386 CalWorks Participant 10.6 8.6 6.6 2.3 49% 386 CalWorks Participant 9.2 7.8 6.6 2.5 68% 53% 511 DACA at any time 7.7 6.0 5.2 2.4 63% 35% 135 Dream Act (ABS40 BOG Waiver) Recipient 11.8 9.8 8.1 2.4 58% 35% 135 Dream Act (ABS40 BOG Waiver) Recipient 12.2 10.3 8.6 2.5 73% 55% 135% 135 Foster Youth (Self-Identified) 7.9 5.7 4.4 1.9 </td <td></td> <td>Program</td> <td>Units</td> <td>Units</td> <td>better</td> <td>Units</td> <td>SU19</td> <td>SU19</td> <td>End of Term</td>		Program	Units	Units	better	Units	SU19	SU19	End of Term
ASG Participant 12.5 10.9 9.7 2.8 85% 91% 33 Athlete 11.2 9.1 7.0 2.4 45% 28% 381 BOG Waiver Recipient 8.8 7.0 5.8 2.3 46% 32% 1074 Bus Pass Recipient 9.1 7.4 6.0 2.4 45% 385 3257 CalWorks Participant 10.6 8.6 6.6 2.3 49% 386 Center for Teacher Education Participant 9.2 7.8 6.6 2.5 68% 53% 571 DACA-at any time 7.7 6.0 2.3 55% 38% 109 95% 86 60 2.3 55% 123 Dream Act (AB30 BOG Waiver) Recipient 9.2 7.4 6.0 2.3 55% 123 Foster Youth (Self-Identified) 7.5 4.4 1.9 29% 18% 132 Honors Program Participant 10.4 9.4 8.8 3.0 93% 525 MESA Participant 10.6 9.2 8.4		Academy Participation-Exclusively Credit	7.8	6.3	5.3	2.4	40%	29%	17321
Athlete 11.2 9.1 7.0 2.4 45% 28% 381 BOG Waiver Recipient 8.8 7.0 5.8 2.3 46% 32.6% 10744 Bur Bas Recipient 9.1 7.4 6.0 2.4 50% 38.6 10746 CalWorks Participant 10.6 8.6 6.6 2.3 49% 29% 86 Center for Teacher Education Participant 9.2 7.8 6.6 2.5 68% 33% 571 DACA-at any time 7.7 6.0 5.2 2.4 58% 39% 352 Dream Act (A5408 BOG Waiver) Recipient 9.2 7.4 6.0 2.3 55% 38% 1253 Digital Dons Participant 11.2 2.03 8.6 2.5 73% 55% 1253 Foster Youth (Self-dentified) 7.9 5.7 4.4 1.9 2.9% 18% 132 Honors Program Participant 10.4 9.4 8.8 3.0 93% 29% 122 Dnline Degree Program Participant 10.1 1.1		ASG Book Loan Participant	11.3	10.7	10.2	3.3	63%	62%	94
BOG Waiver Recipient 8.8 7.0 5.8 2.3 46% 32% 10744 Bus Pass Recipient 9.1 7.4 6.0 2.4 50% 34% 3267 CalWorks Participant 10.6 8.6 6.6 2.3 49% 29% 86 Center for Teacher Education Participant 9.2 7.8 6.6 2.5 68% 53% 571 DACA-at any time 7.7 6.0 5.2 2.4 58% 39% 352 Dream Act (A8540 BOG Waiver) Recipient 9.2 7.4 6.0 2.3 55% 38% 471 Dual Enrollment Participant 11.2 10.3 8.6 2.5 73% 55% 1253 Foster Youth (Self-dentified) 7.9 5.7 4.4 1.9 29% 18% 132 Honors Program Participant 10.6 9.2 8.4 2.8 90% 93% 112 Online Degree Program Participant 10.4 5.3 1.9 78%		ASG Participant	12.5	10.9	9.7	2.8	85%	91%	33
Bus Pass Recipient 9.1 7.4 6.0 2.4 50% 34% 3267 CalWorks Participant 10.6 8.6 6.6 2.3 49% 29% 686 Center for Teacher Education Participant 9.2 7.8 6.6 2.5 68% 53% 571 DACA-st any time 7.7 6.0 5.2 2.4 54% 33% 119 Digital Dons Participant 11.8 9.8 8.1 2.4 58% 39% 352 Dream Act (A8540 BOG Waiver) Recipient 9.2 7.4 6.0 2.3 55% 38% 471 Dual EnrolImmer Participant 3.7 3.4 3.1 2.8 24% 10% 55% 1253 Foster Youth [Self-Identified) 7.9 5.7 4.4 1.9 2.9% 18% 132 Honors Program Participant 10.6 9.2 8.4 2.8 300 93% 112 Online Degree Program Participant 10.4 9.4 8.8 <td></td> <td>Athlete</td> <td>11.2</td> <td>9.1</td> <td>7.0</td> <td>2.4</td> <td>45%</td> <td>28%</td> <td>381</td>		Athlete	11.2	9.1	7.0	2.4	45%	28%	381
CalWorks Participant 10.6 8.6 6.6 2.3 49% 29% 86 Center for tascher Education Participant 9.2 7.8 6.6 2.5 68% 53% 571 Digital Dons Participant 11.8 9.8 8.1 2.4 54% 39% 352 Dream Act (Abs30 BOG Waiver) Recipient 9.2 7.4 6.0 2.3 55% 38% 471 Dual Enrollment Participant 12.2 10.3 8.6 2.5 73% 55% 1253 Foster Youth Self-Identified) 7.9 5.7 4.4 1.9 29% 18% 132 Honors Program Participant 10.6 9.2 8.4 2.8 90% 93% 112 Online Degree Program Participant 10.1 8.1 5.3 1.9 78% 53% 784 SAC Promise Program Participant - no tuition 9.8 8.1 6.7 2.4 75% 53% 976 SAC Promise Program Participant - no tuition 9.8 <		BOG Waiver Recipient	8.8	7.0	5.8	2.3	46%	32%	10744
Center for Teacher Education Participant 9.2 7.8 6.6 2.5 68% 53% 571 DACA-at any time 7.7 6.0 5.2 2.4 54% 33% 119 Digital Dons Participant 11.8 9.8 1.2.4 55% 39% 352 Dream Act (AB540 BOG Waiver) Recipient 9.2 7.4 6.0 2.3 55% 38% 471 Dual Enrollment Participant 3.7 3.4 3.1 2.8 24% 10% 599 EOPS Participant 12.2 10.3 8.6 2.5 73% 55% 1253 Foster Youth (Self-Identified) 7.9 5.7 4.4 1.9 29% 18% 132 Honors Program Participant 10.6 9.2 8.4 2.8 90% 93% 112 Online Degree Program Participant 10.1 8.1 5.3 1.9 78% 27% 77 SAC Dray Attendee 10.8 8.7.1 2.3 65% 45%		Bus Pass Recipient	9.1	7.4	6.0	2.4	50%	34%	3267
DACA-at any time 7.7 6.0 5.2 2.4 54% 33% 119 Digital Dons Participant 11.8 9.8 8.1 2.4 55% 38% 471 Dual Enrollment Participant 3.7 3.4 3.1 2.8 24% 10% 599 EOPS Participant 12.2 10.3 8.6 2.5 73% 55% 123 Foster Youth (Self-Identified) 7.9 5.7 4.4 1.9 29% 18% 122 Honors Program Participant 10.4 9.4 8.8 0.93% 80% 295 MESA Participant 10.6 9.2 8.4 2.8 90% 93% 112 Online Degree Program Participant 10.1 8.1 6.3 2.5 39% 30% 64 Puente Participant 10.1 8.8 7.1 2.3 65% 45% 784 SAC Days Attendee 10.8 8.8 7.1 2.3 65% 45% 75%		CalWorks Participant	10.6	8.6	6.6	2.3	49%	29%	86
Digital Dons Participant 11.8 9.8 8.1 2.4 58% 39% 352 Dream Act (AB540 BOG Waiver) Recipient 9.2 7.4 6.0 2.3 55% 38% 471 Dual Enrollment Participant 3.7 3.4 3.1 2.8 24% 10% 599 EOPS Participant 12.2 10.3 6.25 73% 55% 1253 Foster Youth (Self-Identified) 7.9 5.7 4.4 1.9 29% 18% 132 Honors Program Participant 10.4 9.4 8.8 3.0 93% 80% 295 MESA Participant 10.6 9.2 8.4 2.8 90% 93% 112 Online Degree Program Participant 10.1 8.1 5.7 2.3 65% 45% 784 AC Promise Program Participant - no tuition 9.8 8.1 6.7 2.4 75% 53% 970 SAC Promise Program Participant 10.5 9.1 8.4 2.9		Center for Teacher Education Participant	9.2	7.8	6.6	2.5	68%	53%	571
Dream Act (AB540 BOG Waiver) Recipient 9.2 7.4 6.0 2.3 55% 38% 471 Dual Enrollment Participant 3.7 3.4 3.1 2.8 24% 10% 599 EOPS Participant 12.2 10.3 8.6 2.5 73% 55% 1253 Foster Youth (Self-Identified) 7.9 5.7 4.4 19 29% 18% 132 Honors Program Participant 10.4 9.4 8.8 3.0 93% 80% 295 MESA Participant 10.6 9.2 8.4 2.8 90% 93% 112 Online Degree Program Participant 10.1 8.1 5.3 1.9 78% 27% 77 SAC Days Attendee 10.8 8.8 7.1 2.3 65% 45% 784 SAC Promise Program Participant - no tuition 9.8 8.1 6.7 2.4 75% 53% 970 Scholarship Recipient 5.1 8.2 7.7 6.2		DACA-at any time	7.7	6.0	5.2	2.4	54%	33%	
Dual Enrollment Participant 3.7 3.4 3.1 2.8 24% 10% 599 EOPS Participant 12.2 10.3 8.6 2.5 73% 55% 1253 Foster Youth (Self-Identified) 7.9 5.7 4.4 1.9 29% 18% 132 Honors Program Participant 10.4 9.4 8.8 3.0 93% 80% 295 MESA Participant 10.6 9.2 8.4 2.8 90% 93% 112 Online Degree Program Participant 10.1 8.1 5.3 1.9 78% 27% 77 SAC Days Attendee 10.8 8.8 7.1 2.3 65% 45% 784 SAC Promise Program Participant - no tuition 9.8 8.1 6.7 2.4 75% 53% 970 SAC Promise Program Participant 10.5 9.1 8.4 2.9 100% 86% 160 SCN Darship Recipient 8.1 7.1 6.3 2.6		Digital Dons Participant	11.8	9.8	8.1	2.4	58%	39%	
EOPS Participant 12.2 10.3 8.6 2.5 73% 55% 1253 Foster Youth (Self-Identified) 7.9 5.7 4.4 1.9 29% 18% 132 Honors Program Participant 10.4 9.4 8.8 3.0 93% 80% 295 MESA Participant 10.6 9.2 8.4 2.8 90% 93% 102 Online Degree Program Participant 8.4 6.6 6.0 2.5 39% 30% 64 Puente Participant 10.1 8.1 5.3 1.9 78% 27% 77 SAC Days Attendee 10.8 8.8 7.1 2.3 65% 45% 784 SAC Promise Program Participant - no tuition 9.8 8.1 6.7 2.4 75% 53% 970 SAC Promise Program Participant 9.6 7.7 6.1 2.2 72% 49% 1475 Scholarship Recipient 8.1 7.1 6.3 2.6 77% <td></td> <td>Dream Act (AB540 BOG Waiver) Recipient</td> <td>9.2</td> <td>7.4</td> <td>6.0</td> <td>2.3</td> <td>55%</td> <td>38%</td> <td>471</td>		Dream Act (AB540 BOG Waiver) Recipient	9.2	7.4	6.0	2.3	55%	38%	471
Foster Youth (Self-Identified) 7.9 5.7 4.4 1.9 29% 18% 132 Honors Program Participant 10.4 9.4 8.8 3.0 93% 80% 295 MESA Participant 10.6 9.2 8.4 2.8 90% 93% 112 Online Degree Program Participant 8.4 6.6 6.0 2.5 39% 30% 64 Puente Participant 10.1 8.1 5.3 1.9 78% 27% 77 SAC Days Attendee 10.8 8.8 7.1 2.3 65% 45% 784 SAC Promise Program Participant - no tuition 9.8 8.1 6.7 2.4 75% 53% 970 SAC Promise Program Participant 10.5 9.1 8.4 2.9 100% 86% 160 Stolarship Recipient 8.1 7.1 6.3 2.6 77% 62% 223 Students 4 Students Participant 9.4 7.7 6.2 2.4 39%		Dual Enrollment Participant	3.7	3.4	3.1	2.8	24%	10%	599
Honors Program Participant 10.4 9.4 8.8 3.0 93% 80% 295 MESA Participant 10.6 9.2 8.4 2.8 90% 93% 112 Online Degree Program Participant 8.4 6.6 6.0 2.5 39% 30% 64 Puente Participant 10.1 8.1 5.3 1.9 78% 27% 77 SAC Days Attendee 10.8 8.8 7.1 2.3 65% 45% 784 SAC Promise Program Participant - no tuition 9.8 8.1 6.7 2.4 75% 53% 970 SAC Promise Program Participant (Adelante) 9.6 7.7 6.1 2.2 72% 49% 1475 Scholarship Recipient 8.1 7.1 6.3 2.6 77% 622 2.4 39% 28% 582 Students 4 Students Participant 9.4 7.7 6.2 2.4 39% 28% 582 TEACH Academy Program Participant 9.		EOPS Participant	12.2	10.3	8.6	2.5	73%	55%	1253
MESA Participant 10.6 9.2 8.4 2.8 90% 93% 112 Online Degree Program Participant 8.4 6.6 6.0 2.5 39% 30% 64 Puente Participant 10.1 8.1 5.3 1.9 78% 27% 77 SAC Days Attendee 10.8 8.8 7.1 2.3 65% 45% 784 SAC Dromise Program Participant - no tuition 9.8 8.1 6.7 2.4 75% 53% 790 SAC Promise Program Participant (Adelante) 9.6 7.7 6.1 2.2 72% 49% 1475 Scholarship Recipient 8.1 7.1 6.3 2.6 77% 67% 223 SSTI Participant 10.5 9.1 8.4 2.9 100% 86% 160 Students A students Participant 9.4 7.7 6.2 2.4 39% 28% 582 TEACH Academy Program Participant 9.4 7.8 6.9 2.3		Foster Youth (Self-Identified)	7.9	5.7	4.4	1.9	29%	18%	132
Online Degree Program Participant 8.4 6.6 6.0 2.5 39% 30% 64 Puente Participant 10.1 8.1 5.3 1.9 78% 27% 77 SAC Days Attendee 10.8 8.8 7.1 2.3 65% 45% 784 SAC Days Attendee 10.8 8.8 7.1 2.3 65% 45% 784 SAC Days Attendee 10.8 8.8 7.1 2.3 65% 45% 784 SAC Promise Program Participant - no tuition 9.8 8.1 6.7 2.4 75% 53% 970 SAC Promise Program Participant (Adelante) 9.6 7.7 6.1 2.2 72% 49% 1475 Scholarship Recipient 8.1 7.1 6.3 2.6 77% 67% 223 SSTI Participant 10.5 9.1 8.4 2.9 100% 86% 160 Students 4 Students Participant 9.4 7.8 6.9 2.3 76%<		Honors Program Participant	10.4	9.4	8.8	3.0	93%	80%	295
Puente Participant 10.1 8.1 5.3 1.9 78% 27% 77 SAC Days Attendee 10.8 8.8 7.1 2.3 65% 45% 784 SAC Days Attendee 10.8 8.8 7.1 2.3 65% 45% 784 SAC Promise Program Participant - no tuition 9.8 8.1 6.7 2.4 75% 53% 970 SAC Promise Program Participant (Adelante) 9.6 7.7 6.1 2.2 72% 49% 1475 Scholarship Recipient 8.1 7.1 6.3 2.6 77% 67% 223 SSTI Participant 10.5 9.1 8.4 2.9 100% 86% 160 Students 4 Students Participant 9.4 7.7 6.2 2.4 39% 28% 582 TEACH Academy Program Participant 9.4 7.8 6.9 2.3 76% 56% 25 Taloer Pathway Partnership Program Participant 10.5 9.1 7.8		MESA Participant	10.6	9.2	8.4	2.8	90%	93%	
SAC Days Attendee 10.8 8.8 7.1 2.3 65% 45% 784 SAC Promise Program Participant - no tuition 9.8 8.1 6.7 2.4 75% 53% 970 SAC Promise Program Participant (Adelante) 9.6 7.7 6.1 2.2 72% 49% 1475 Scholarship Recipient 8.1 7.1 6.3 2.6 77% 67% 223 SSTI Participant 10.5 9.1 8.4 2.9 100% 86% 160 Students 4 Students Participant 9.4 7.7 6.2 2.4 39% 28% 582 TEACH Academy Program Participant 9.4 7.8 6.9 2.3 76% 56% 25 Tacher Pathway Partnership Program Participant 10.5 9.1 7.8 2.7 71% 60% 86 Tajo Participant 10.7 8.6 6.9 2.3 76% 50% 241 Ulink Participant 10.7 8.6 6.9 2.3 76% 50% 241 Ulink Participant 11.8		Online Degree Program Participant	8.4	6.6	6.0	2.5	39%	30%	64
SAC Promise Program Participant - no tuition 9.8 8.1 6.7 2.4 75% 53% 970 SAC Promise Program Participant (Adelante) 9.6 7.7 6.1 2.2 72% 49% 1475 Scholarship Recipient 8.1 7.1 6.3 2.6 77% 67% 223 SSTI Participant 10.5 9.1 8.4 2.9 100% 86% 160 Students 4 Students Participant 9.4 7.7 6.2 2.4 39% 28% 582 TEACH Academy Program Participant 9.4 7.8 6.9 2.3 76% 56% 25 Tido Participant 10.5 9.1 7.8 2.7 71% 60% 86 Ulink Participant 10.7 8.6 6.9 2.3 76% 50% 24		Puente Participant	10.1	8.1	5.3	1.9	78%	27%	
SAC Promise Program Participant (Adelante) 9.6 7.7 6.1 2.2 72% 49% 1475 Scholarship Recipient 8.1 7.1 6.3 2.6 77% 67% 223 SSTI Participant 10.5 9.1 8.4 2.9 100% 86% 160 Students 4 Students Participant 9.4 7.7 6.2 2.4 39% 28% 582 TEACH Academy Program Participant 9.4 7.8 6.9 2.3 76% 56% 25 Teacher Pathway Partnership Program Participant 10.5 9.1 7.8 2.7 71% 60% 86 Traio Participant 10.7 8.6 6.9 2.3 76% 50% 241 Ulink Participant 10.7 8.6 6.9 2.3 76% 50% 241		SAC Days Attendee	10.8	8.8	7.1	2.3	65%	45%	
Scholarship Recipient 8.1 7.1 6.3 2.6 77% 67% 223 SSTI Participant 10.5 9.1 8.4 2.9 100% 86% 160 Students 4 Students Participant 9.4 7.7 6.2 2.4 39% 28% 582 TEACH Academy Program Participant 9.4 7.8 6.9 2.3 76% 56% 25 Teacher Pathway Partnership Program Participant 10.5 9.1 7.8 2.7 71% 60% 86 Traio Participant 10.7 8.6 6.9 2.3 76% 50% 241 Ulink Participant 11.8 10.3 9.2 2.7 90% 74% 183		SAC Promise Program Participant - no tuition	9.8	8.1	6.7	2.4	75%	53%	970
SSTI Participant 10.5 9.1 8.4 2.9 100% 86% 160 Students 4 Students Participant 9.4 7.7 6.2 2.4 39% 28% 582 TEACH Academy Program Participant 9.4 7.8 6.9 2.3 76% 56% 25 Teacher Pathway Partnership Program Participant 10.5 9.1 7.8 2.7 71% 60% 86 Traio Participant 10.7 8.6 6.9 2.3 76% 50% 241 Ulink Participant 11.8 10.3 9.2 2.7 90% 74% 183		SAC Promise Program Participant (Adelante)	9.6	7.7	6.1	2.2	72%	49%	1475
Students 4 Students Participant 9.4 7.7 6.2 2.4 39% 28% 582 SANTA ANA COLLEG TEACH Academy Program Participant 9.4 7.8 6.9 2.3 76% 56% 25 Teacher Pathway Partnership Program Participant 10.5 9.1 7.8 2.7 71% 60% 86 Traio Participant 10.7 8.6 6.9 2.3 76% 50% 241 Ulink Participant 11.8 10.3 9.2 2.7 90% 74% 183		Scholarship Recipient	8.1	7.1	6.3	2.6	77%	67%	223
TEACH Academy Program Participant 9.4 7.8 6.9 2.3 76% 25 Teacher Pathway Partnership Program Participant 10.5 9.1 7.8 2.7 71% 60% 86 Traio Participant 10.7 8.6 6.9 2.3 76% 50% 241 Ulink Participant 11.8 10.3 9.2 2.7 90% 74% 183		SSTI Participant	10.5	9.1	8.4	2.9	100%	86%	160
SANTA ANA COLLEG Teacher Pathway Partnership Program Participant 10.5 9.1 7.8 2.7 71% 60% 86 Ulink Participant 10.7 8.6 6.9 2.3 76% 50% 241 Ulink Participant 11.8 10.3 9.2 2.7 90% 74% 183		Students 4 Students Participant	9.4	7.7	6.2	2.4	39%	28%	
SANTA ANA COLLEG Teacher Pathway Partnership Program Participant 10.5 9.1 7.8 2.7 71% 60% 86 Ulink Participant 10.7 8.6 6.9 2.3 76% 50% 241 Ulink Participant 11.8 10.3 9.2 2.7 90% 74% 183		TEACH Academy Program Participant	9.4	7.8	6.9	2.3	76%	56%	25
	SANTA AND COLLECT	Teacher Pathway Partnership Program Participant	10.5	9.1	7.8	2.7	71%	60%	86
	JAIN IA AINA UULLEG	Trio Participant	10.7	8.6	6.9	2.3	76%	50%	
Veteran Participant 11.5 9.3 7.7 2.4 47% 26% 217		Ulink Participant	11.8	10.3	9.2	2.7	90%	74%	
	•	Veteran Participant	11.5	9.3	7.7	2.4	47%	26%	217

equity minded strategies

THE SANTA ANA COLLEGE PROMISE	The Santa Ana College Promise
SAC College Promise	• Free tuition for first year at SAC for all SAUSD students.
Early College	• SAUSD high school students can take college courses for free.
Digital Dons Program	• Students are eligible to borrow a laptop for the entire school year for free.
🔘 UC Irvine 🧹	• Guaranteed admission to UC Irvine with a 3.0 GPA.
CSUF 🧹	• Guaranteed admission to CSUF with a 2.8 GPA









extra info

- Bakersfield College <u>Dual enrollment and Guided Pathways</u> publication and videos
- Dual enrollment game
- Dual enrollment professional development for coordinators and instructors, videos, presentations and handouts
- Dual enrollment research, toolkit and more



OUTCOMES: Financial Savings

BC Tuition: \$46/unit

- Early College: 60 units to ADT = **\$2,760 savings to student**
- 303 Early College Grads = \$836,280 savings
- Average degree completer: 89 units to ADT = **\$4,094 cost**
 - 29 units saved = **\$1,334 savings per student**
 - 303 Early College Grads per year = **\$404,202 savings**

